Test report

Mix of recycled solid pine and fir boards pressure treated with Burnblock by Danish Anti-Fire fastened to wood backing strips with nails and surface burnt



Name of client: ØkoTømrer.dk ApS

File no.: PFA11445A Date: 2019-12-03

Pages: 6 Encl.: 8

Ref: JAG / MPA





Client information

Client: ØkoTømrer.dk ApS

Address: Mondrupsvej 27

DK-8260 Viby J

Denmark

The results relate only to the items tested. The test report should only be reproduced in extenso - in extracts only with a written agreement with this institute.



1. Product

Mix of recycled solid pine and fir boards pressure treated with Burnblock by Danish Anti-Fire fastened to wood backing strips with nails and surface burnt.

2. Manufacturer

The client is the manufacturer.

3. Nature of test

With reference to DBI Certification A/S's sampling report no. CPA00462-001/2019-10-15/Burntwood AntiFire the client ordered testing in accordance with EN 13823:2010 +A1:2014.

4. Sample

On 2019-10-18 DBI - Danish Institute of Fire and Security Technology received the following sample:

9 pcs. of Mix of recycled solid pine and fir boards pressure treated with Burnblock by Danish Anti-Fire fastened to wood backing strips with nails and surface burnt.

The above sample consisted of varying profile dimensions of pine and fir assembled disregarding tongue and groove connections.

The client has provided a drawing of the product shown in enclosure 1.

Three, not identical test specimens, were prepared from the sample to EN 13823 by reassembling the sample to fit the test equipment.

5. Mounting of specimen for Single Burning Item test

A mounting of specimen was carried out in accordance with EN 13823 as follows:

Thickness of

board: Varying

Mounting: Standard mounting option b) in clause 5.2.2 of EN 13823.

Substrate: 12.5 mm gypsum plasterboard, cf. EN 13238.

Fixing means: The product was fixed to vertically oriented wood strips.

Air gap: Ventilated

Joints: A horizontal joint 600 mm from the floor.

Orientation

of product: Vertical, the 1200 x 600 mm sample specimens were cut to 1000 x 600 mm and 500

x 600 mm specimens and stacked and fixed together to make the SBI specimens.



Non flat

product Yes.

Thick profiles were cut in the top and at the bottom in order to make sure the thin

profiles were flush with the U-profile of the test equipment

The specimens were assembled by the client.

6. Conditioning

On 2019-10-18 the specimens were stored in a conditioning room with an atmosphere of relative humidity of 50 ± 5 % and a temperature of 23 ± 2 °C. The test specimens were kept in this room until the tests were performed.

7. Test methods

The test was performed in accordance with:

EN 13823:2010 + A1:2014 Reaction to fire tests for building products - Building products

excluding flooring exposed to the thermal attack by a single

burning item

8. Test results

8.1 EN 13823:2010 + A1:2014

Date of test: 2019-11-11

3 tests were performed.

During the test the following measurements were made: Volume flow in the exhaust duct, production of carbon dioxide, concentration of oxygen, and production of light-obscuring smoke. Based on these measurements the rate of heat release and the rate of smoke production were calculated.

The graphs, enclosures 2-5, show for the 3 tests performed:

Enclosure 2

- Average Heat Release Rate HRR_{av}(t)
- Total Heat Release THR (t)

Enclosure 3

- Average Heat Release Rate per unit time [1000 x HRR_{av}(t)/(t-300)]
- Figra_{0,2MJ}-values

Enclosure 4

- Figra_{0.4 MJ}-values
- Smoke Production Rate SPR_{av}(t)

Enclosure 5

- Total Smoke Production TSP(t)
- Smoke Production Rate per unit time [10000 x SPR_{av}(t)/(t-300)]



The test results are shown in the following table.

	Test No. 1	Test No. 2	Test No. 3	Average
FIGRA _{0.2 MJ} [W/s]	38.3	26.9	36.6	34
FIGRA _{0.4 MJ} [W/s]	37.8	24.6	36.6	33
THR _{600s} [MJ]	3.76	2.91	4.63	3.8
SMOGRA [m ² /s ²]	2.6*	2.1*	2.5*	2*
TSP _{600 s} [m ²]	44.2*	36.8*	42.7*	41*
FDP _{f≤10s} [yes/no]	No	No	No	-
FDP _{f>10s} [yes/no]	No	No	No	-
LFS < edge of specimen [yes/no]	Yes	Yes	Yes	-
Indication of class	B-s1,d0	B-s1,d0	B-s1,d0	

^{*}Based on test on new conditioned calcium silicate board and calculated using the procedure of EN 13823 Annex A.6.1.2 Note

FDP $_{f \le 10s}$: Flaming Droplets/Particles burning less than 10 seconds. FDP $_{f > 10s}$: Flaming Droplets/Particles burning more than 10 seconds. Lateral Flame Spread on the long wing of the test specimen.

No events of importance occurred during the tests.

Photographs of the test specimens show the effect of the damages, see enclosures 6-8

Enclosure 6: Test No. 1 Enclosure 7: Test No. 2 Enclosure 8: Test No. 3



9. Deviation from method

The nature of the sample received varied to an extent that three identical SBI build up could not be achieved. The three tests should be considered as three separate indicative tests.

10. Statement

The test results relate to the behaviour of the test specimens of a product under the particular conditions of the test; they are not intended to be the sole criterion for assessing the potential fire hazard of the product in use.

11. Copy

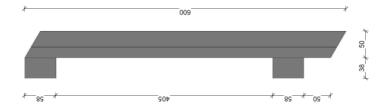
DBI Certification A/S

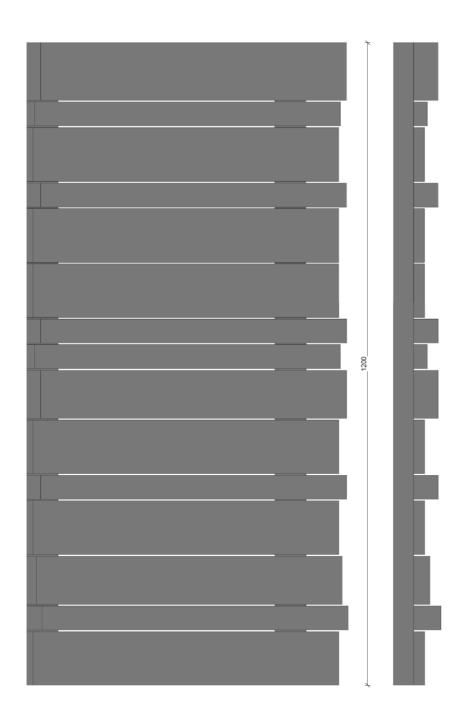
Martin Pauner M.Sc.Civ.Eng Jeppe Ankjær

B.Eng. Architectural Engineering







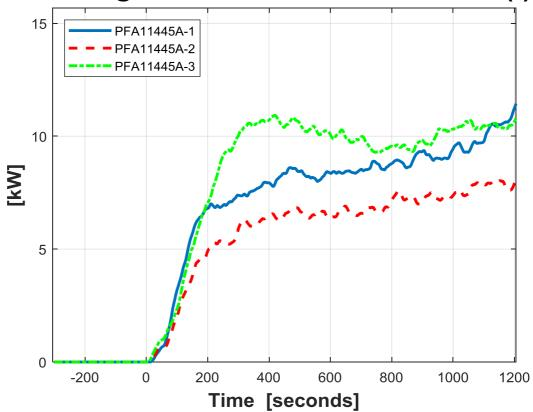




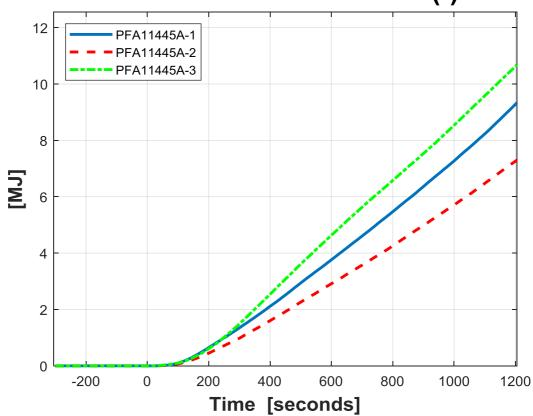








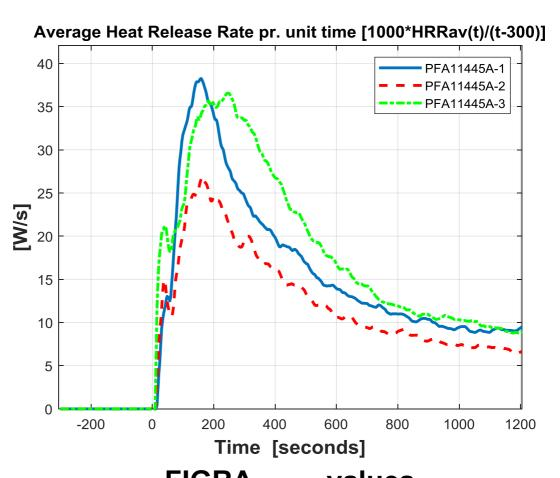
Total Heat Release THR(t)

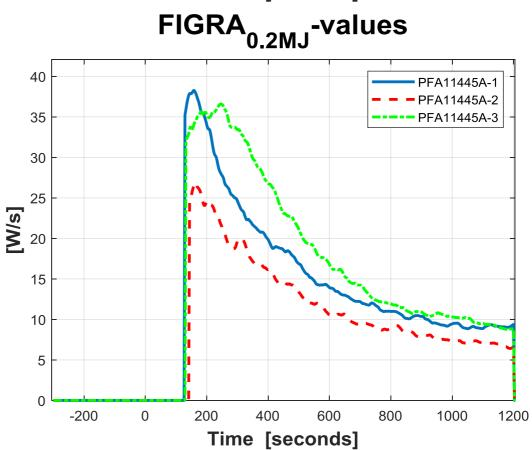


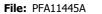








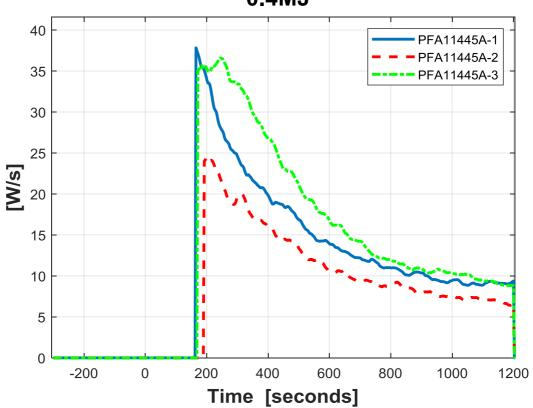




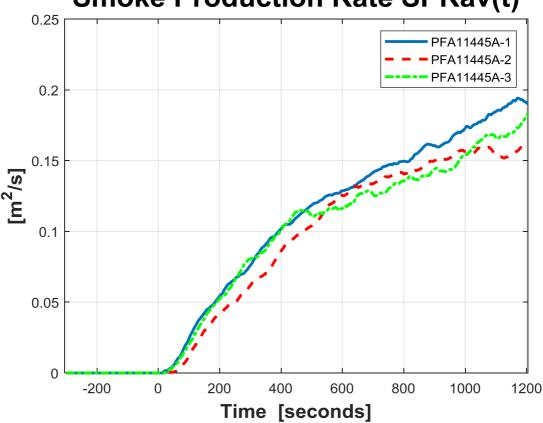


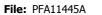






Smoke Production Rate SPRav(t)

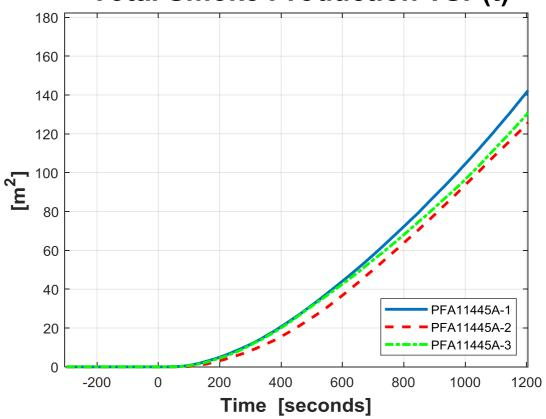




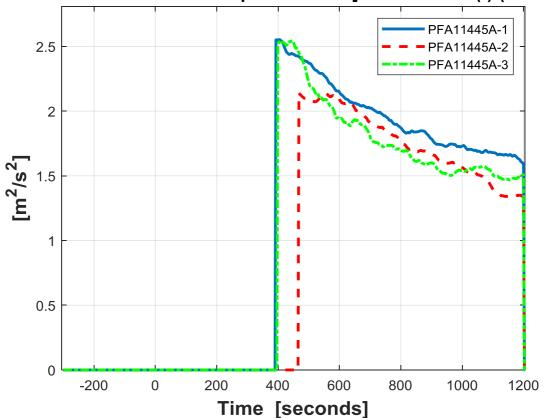
Date: 2019-12-20

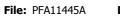


Total Smoke Production TSP(t)














TEST NO. 1









Enclosure 6 of 8








TEST NO. 2

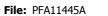








Enclosure 7 of 8







TEST NO. 3









Enclosure 8 of 8